

Mesirow Intelligent Carry Factor

Why having an adaptable carry strategy is important in a time of risk aversion

Although carry is a popular trading strategy in the currency markets, one of its downfalls is that it tends to rely on markets being 'risk seeking', and it is widely acknowledged and witnessed empirically that the strategy suffers in periods of risk aversion or 'risk off'. In the main, this is because the source from which it extracts its signal, i.e. interest rates, is not able to adjust quickly enough (or at all) to reflect the changes in the market environment, resulting in carry strategies possibly continuing to hold positions that are loss leading for a considerable amount of time.

March 2020

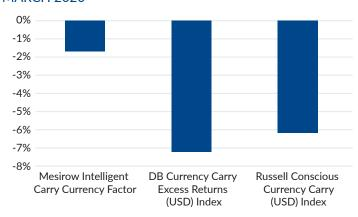
Triggered by the continuing spread of COVID-19 and fears of a global recession, investors scrambled to safe-haven assets in March as equity markets fell and bond yields rose.

To demonstrate the detrimental effect on carry strategy performance, Figure 1 illustrates the returns for March 2020 for two publicly available carry strategies – the Deutsche Bank (DB) Currency Carry Index and the Russell Conscious Currency Carry Index. Both indices experienced losses that were more than -7% and -6%, respectively.

This poses the question of whether there is anything that can be done within the carry strategy itself to limit losses in these periods. One such thing is to build a carry strategy which incorporates a risk indicator which then deleverages positions during a period of risk aversion. This is exactly what is built into the trading framework of the Mesirow Intelligent Carry Currency Factor.

Figure 1 shows the beneficial impact of this in the month of March, whilst performance was negative at -1.7%, losses were less than a third of those suffered by the equivalent DB and Russell carry factors.





Source: MCM. Performance for the Mesirow Intelligent Carry Currency Factor represents simulated trading using backfilled data and does not represent trading on behalf of an actual client. These returns are generated with the benefit of hindsight. Returns stated are gross of fees. Past performance is not necessarily indicative of future results. Actual results may materially differ from those shown above. Please refer to the disclaimer page at the end of this presentation for important additional information.

What is a risk indicator?

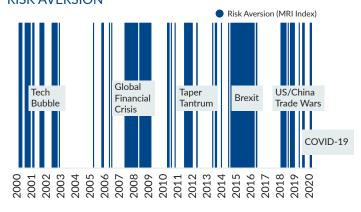
It is common for investors in equity and bond markets to examine indicators such as VIX or TED spreads to gauge risk sentiment and adjust their investment decisions accordingly, and there is no reason why an indicator for risk could not be used within a currency strategy as well.

While individual indicators of risk are useful, our intention was to use a risk indicator within the carry factor that encapsulates risk sentiment across many different asset markets. In addition, it's important for transparency reasons that we also use a risk indicator that is publicly available.

The Citi Macro Risk Index (MRI) consists of several proxies for market risk such as FX volatility, the TED spread and the VIX and can be used systematically to indicate which 'state' the market is in currently. The index is constructed with upper and lower bonds of 0 and 1 and the MRI methodology deems a value higher than 0.5 as indicative of a risk-averse state and lower than 0.5 as indicative of a risk seeking state.

The shaded areas in Figure 2 show an empirical representation of periods of risk aversion, as indicated by the MRI. Here we see times of crisis spanning from the 'tech bubble' to the US recession in 2001, the Great Financial Crisis (GFC) of 2007/08, the 'taper tantrum' of 2012 and more recently the uncertainty over Brexit and the US/China Trade wars in 2018/19. In addition, Figure 2 shows that the MRI also signaled risk aversion for the month of March 2020.

FIGURE 2: CITI MACRO RISK INDEX (MRI) PERIODS OF RISK AVERSION



Source: Bloomberg. Actual results may materially differ from those shown above. Please refer to the disclaimer page at the end of this presentation for important additional information.

The Mesirow Intelligent Carry Currency Factor

The signals for the Mesirow Intelligent Carry Currency Factor strategy are generated systematically on the last day of each month. A rank-based weighting system is used to allocate trade-weights to the top 3 and bottom 3 currencies in our permissible universe of G10 currencies versus the US Dollar. If the level of MRI on the last day of the month indicates a risk seeking environment, then the trade weights remain unchanged. If, however, the MRI level indicates risk aversion, the trade weights are, instead, deleveraged by half.

To demonstrate this clearly, the second column of Figure 3 shows the initial rank-based trading weights calculated at the end of February 2020 to be implemented in March 2020. The next step looks at the value of the MRI as at the end of February which indicated a risk averse state. As such, the initial trading weights were deleveraged by half as can be seen in the third column of Figure 3.

FIGURE 3: ADJUSTMENT TO CARRY TRADE POSITIONS DUE TO MRI INDICATING RISK AVERSION - MARCH 2020

Currency Pair	Original Position Size for March	Final Position Size for March (deleveraged due to Risk Aversion)
USD/CHF	50%	25%
USD/EUR	33%	17%
USD/JPY	17%	9%
USD/AUD	0%	0%
USD/GBP	0%	0%
USD/NZD	0%	0%
USD/SEK	0%	0%
USD/NOK	-17%	-9%
USD/CAD	-33%	-17%
USD/USD	-50%	-25%

Source: MCM and Bloomberg. Position adjustment for Mach due to the MRI indicating a risk averse state at the end of February 2020. Performance for the Mesirow Intelligent Carry Currency Factor represents simulated trading using backfilled data and does not represent trading on behalf of an actual client. These returns are generated with the benefit of hindsight. Returns stated are gross of fees. Past performance is not necessarily indicative of future results. Actual results may materially differ from those shown above. Please refer to the disclaimer page at the end of this presentation for important additional information.

Impact

So what impact did the Risk Filter have on performance? The first bar in Figure 4 presents the March 2020 performance of Mesirow's strategy (-1.7%), which incorporates the risk filter into the trade weights. The second bar shows what the performance would have been (-3.4%) if the carry strategy had not contained the risk filter and the positions had not been deleveraged by half. This illustrates that by incorporating the risk filter as a second stage in the strategy, it added 1.7% of value in March 2020 versus a 'naïve' carry strategy.

Something else to note though is the impact on performance in March due to a rank-base weighting system, used within the Mesirow Carry Factor, versus an equal-weighting system that is used in the majority of other investable carry factors.

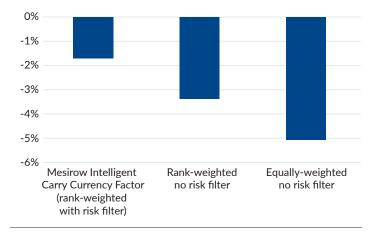
In an equal-weighting system, the currencies that are ranked top 3 and bottom 3 would all receive a trade weight that is equal, i.e. long or short 33%. An assumption within this type of methodology is that the magnitude of a signal's information coefficient is equal regardless of where the currency appeared in the ranking, i.e. the strength or conviction of signal from a currency ranked 1 is indifferent to a currency ranked 3.

It could be argued that an equal-weighting approach discards some of the information and benefit offered by a rank-based structure. As such, our weighting system differs significantly from the weighting methodology used by other currency factors because it places a higher buy (sell) trade weight on the currency pair that ranked 1 (10) than ranked 2 (9) than ranked 3 (8). An example of the resulting rank-based weights for March 2020 can be seen in column 2 of Figure 3.

To assess the benefit of using our rank-based approach, we recalculated the carry factor returns for the month of March but assuming an equally-weighted trade weight had been applied instead. The results can be seen in the third bar of Figure 4 and show that the losses for the month would have been in excess of -5%.

Figure 4 demonstrates quite clearly that by having a rank-based weighting system, in addition to incorporating a risk filter, Mesirow's strategy added 3.4% of value in March 2020 versus an equally-weighted naïve carry strategy.

FIGURE 4: PERFORMANCE OF THE CARRY FACTOR UNDER DIFFERENT ITERATIONS



Source: MCM. Performance for the Mesirow Intelligent Carry Currency Factor represents simulated trading using backfilled data and does not represent trading on behalf of an actual client. These returns are generated with the benefit of hindsight. Returns stated are gross of fees. Past performance is not necessarily indicative of future results. Actual results may materially differ from those shown above. Please refer to the disclaimer page at the end of this presentation for important additional information.

Long-term performance

Using a rank-based weighting system with a risk filter was successful in limiting downside in March 2020, but would it be beneficial over the longer term?

Figure 5 shows the annualised returns of the Mesirow Intelligent Carry Currency Factor alongside the performance statistics of the DB and Russell equivalent carry factors from December 1999 to March 2020.

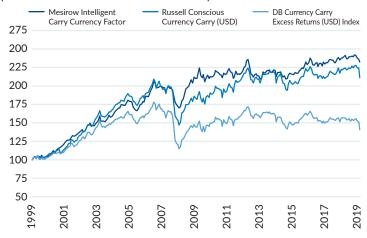
The beneficial impact of the risk filter, and its ability to deleverage position size in times of risk aversion, is clear when comparing the annualised standard deviation and maximum drawdown statistics of the Mesirow Intelligent Carry Currency Factor with the equivalent statistics of the DB and Russell carry factors.

The impact of the risk filter on drawdown can also be seen clearly in Figure 6 and shows the net asset values of each of the factor strategies. The Mesirow Intelligent Carry Currency Factor had less pronounced and deep drawdowns, in periods such as the GFC, than the DB and Russell carry strategies.

FIGURE 5: CARRY FACTOR ANNUALISED PERFORMANCE (DECEMBER 1999 - MARCH 2020)

			Russell
	Mesirow	DB Currency	Consious
	Intelligent	Carry Excess	Currency
	Carry Currency	Returns	Carry (USD)
	Factor	(USD) Index	Index
Annualised Return	4.16%	1.68%	3.69%
Annualised Stdev	6.17%	8.82%	8.26%
Return/Risk	0.67	0.19	0.45
Maximum Drawdown	-17.44%	-35.19%	-29.67%
Best Month	4.69%	7.90%	8.42%
Worst Month	-5.11%	-15.38%	-11.03%

FIGURE 6: CARRY FACTOR NET ASSET VALUES (DECEMBER 1999 - MARCH 2020)



Source: MCM & Bloomberg. Performance for the Mesirow Intelligent Carry Currency Factor represents simulated trading using backfilled data and does not represent trading on behalf of an actual client. These returns are generated with the benefit of hindsight. Returns stated are gross of fees. Past performance is not necessarily indicative of future results. Actual results may materially differ from those shown above. Please refer to the disclaimer page at the end of this presentation for important additional information.

About Mesirow

Mesirow is an independent, employee-owned financial services firm founded in 1937. Headquartered in Chicago, with offices in 21 cities, we serve clients through a personal, custom approach to reaching financial goals and acting as a force for social good. With capabilities spanning Global Investment Management, Capital Markets & Investment Banking, and Advisory Services, we invest in what matters: our clients, our communities and our workplace culture. To learn more, visit mesirow.com and follow us on LinkedIn.

Contact us

Joseph Hoffman

312.595.7019

ihoffman@mesirowfinancial.com

Middleton, A., "Accessing Currency Returns Through Intelligent Currency Factors", The Journal of Investment Consulting, Volume 19, Number 1, pp 30-42, 2019.

Mesirow Currency Management ("MCM") is a division of Mesirow Financial Investment Management, Inc. ("MFIM") a SEC registered investment advisor. The information contained herein is intended for institutional clients, Qualified Eligible Persons and Eligible Contract Participants and is for informational purposes only. This information has been obtained from sources believed to be reliable but is not necessarily complete and its accuracy cannot be guaranteed. Any opinions expressed are subject to change without notice. It should not be assumed that any recommendations incorporate dherein will be profitable or will equal past performance. Mesirow does not render tax or legal advice. Nothing contained herein constitutes an offer to sell or a solicitation of an offer to buy an interest in any Mesirow investment vehicle(s). Any offer can only be made through the appropriate Offering Memorandum. The Memorandum contains important information concerning risk factors and other material aspects of the investment and should be read carefully before an investment decision is made.

Currency strategies are only suitable and appropriate for sophisticated investors that are able to lose all of their capital investment.

This communication may contain privileged and/or confidential information. It is intended solely for the use of the addressee. If this information was received in error, you are strictly prohibited from disclosing, copying, distributing or using any of this information and are requested to contact the sender immediately and destroy the material in its entirety, whether electronic or hardcopy.

Certain strategies discussed throughout the document are based on proprietary models of MCM's or its affiliates. No representation is being made that any account will or is likely to achieve profits or losses similar to those referenced.

Performance pertaining to the Currency Risk Management Overlay strategies is stated gross of fees. Performance pertaining to the Currency Alpha and Macro strategies may be stated gross of fees or net of fees. Performance information that is provided net of fees reflects the deduction of implied management and performance fees. Performance information that is provided gross of fees does not reflect the deduction of advisory fees. Client returns will be reduced by such fees and other expenses that may be incurred in the management of the account. Simulated model performance information and results do not reflect actual trading or asset or fund advisory management and the results may not reflect the impact that material economic and market factors may have had, and can reflect the benefit of hindsight, on MCM's decision-making if MCM were actually managing client's money in the same manner. Performance referenced herein for Currency Risk Management Overlay strategies prior to May 2004, the date that the Currency Risk Management team joined Mesirow, occurred at prior firms. Performance referenced herein for Currency Alpha and Macro strategies prior to October 1, 2018, the date that the Currency Alpha and Macro Strategies team joined Mesirow, occurred at prior firms. Any chart, graph, or formula should not be used by itself to make any trading or investment decision. Any currency selections referenced herein have been included to illustrate the market impact of certain currencies over specific time frames. The inclusion of these is not designed to convey that any past specific currency management decision by MCM would have been profitable to any person. It should not be assumed that currency market movements in the future will repeat such patterns and/or be profitable or reflect the currency movements illustrated above.

Comparisons to any indices referenced herein are for illustrative purposes only and are not meant to imply that a strategy's returns or volatility will be similar to the indices. The strategy is compared to the indices because they are widely used performance benchmarks.

Citi Macro Risk Indices measure risk aversion based on prices of financial assets that are typically sensitive to risk. The long-term MRI measures the level of risk aversion while the short-term index measures changes.

Mesirow refers to Mesirow Financial Holdings, Inc. and its divisions, subsidiaries and affiliates. The Mesirow name and logo are registered service marks of Mesirow Financial Holdings, Inc., © 2020, Mesirow Financial Holdings, Inc. All rights reserved. Investment management services provided through Mesirow Financial Investment Management, Inc., a SEC registered investment advisor, a CFTC registered commodity trading advisor and member of the NFA, or Mesirow Financial International UK, Ltd. ("MFIUK"), authorized and regulated by the FCA, depending on the jurisdiction.

Australian Investors: The information contained herein is intended for Wholesale Clients only and is for informational purposes only. This document is not a prospectus or product disclosure statement under the Corporations Act 2001 (Cth) (Corporations Act) and does not constitute a recommendation to acquire, an invitation to apply for, an offer to apply for or buy, an offer to arrange the issue or sale of, or an offer for issue or sale of, any securities or investment service in Australia, except as set out below. The strategy has not authorised nor taken any action to prepare or lodge with the Australian Securities & Investments Commission an Australian law compliant prospectus or product disclosure statement. Accordingly, this strategy and document may not be issued or distributed in Australia other than by way of or pursuant to an offer or invitation that does not need disclosure to investors under Part 6D.2 or Part 7.9 of the Corporations Act, whether by reason of the investor being a 'wholesale client' (as defined in section 761G of the Corporations Act and applicable regulations) or otherwise. This document does not constitute or involve a recommendation to acquire, an offer or invitation for issue or sale, an offer or invitation to arrange the issue or sale, or an issue or sale, of any strategy or investment service to a 'retail client' (as defined in section 761G of the Corporations Act and applicable regulations) in Australia.

Canadian Investors: The information contained herein is intended for Permitted Clients only and is for informational purposes only. This confidential material pertains to the offering of the currency strategies described herein only in those jurisdictions and to those persons where and to whom they may be lawfully offered for sale, and only by persons permitted to sell such strategies. This material is not, and under no circumstances is to be construed as, an advertisement or a public offering of the strategies described herein in Canada. No securities commission or similar authority in Canada has reviewed or in any way passed upon this document or the merits of the strategies described herein, and any representation to the contrary is an offence.

EU Investors: The information contained herein is intended for Professional Clients as the term is defined by MiFID II and is for informational purposes only. Recipients that are classified under MiFID II as retail clients must opt up to Professional Clients before receiving any services from Mesirow Currency Management.

Japanese Investors: Mesirow Currency Management provides discretionary investment management services to managed accounts held on behalf of qualified investors only. MCM will not act as agent or intermediary in respect of the execution of a discretionary investment management agreement. Please note that this presentation is intended for educational purposes and solely for the addressee and may not be distributed.

Hong Kong Investors: The contents of this document have not been reviewed by any regulatory authority in Hong Kong. You are advised to exercise caution in relation to the contents of this document. You should obtain independent professional advice prior to considering or making any investment. The investment is not authorized under Section 104 of the Securities and Futures Ordinance of Hong Kong by the Securities and Futures Commission of Hong Kong. Accordingly, the distribution of this Presen-

tation Material and discretionary management services in Hong Kong are restricted. This Presentation Material is only for the use of the addressee and may not be distributed, circulated or issued to any other person or entity.

South Korean Investors: Upon attaining a client, Mesirow Financial Investment Management, Inc. ("MFIM") will apply for the appropriate licenses and retain the services of a local licensed intermediary (a Korean financial investment company). In the interim, MFIM will rely on and sub-delegate to Mesirow Advanced Strategies, Inc. ("MAS").

Singapore Investors: Mesirow Currency Management provides discretionary investment management services to managed accounts held on behalf of qualified investors only. MCM will not act as agent or intermediary in respect of the execution of a discretionary investment management agreement. Please note that this presentation is intended for educational purposes and solely for the addressee and may not be distributed.

Swiss Investors: Services are only offered to Regulated Qualified Investors, as defined in Article 10 of the Swiss Collective Investment Scheme Act. There can be no guarantee investment advice will be profitable or meet its investment objectives.

UAE Investors: This information does not constitute or form part of any offer to recommend, issue or sell, or any solicitation of any offer to subscribe for or purchase, any securities or investment products or strategies in the UAE (including the Dubai International Financial Centre and the Abu Dhabi Global Market) and accordingly should not be construed as such. Furthermore, this information is being made available on the basis that the recipient acknowledges and understands that the entities and securities to which it may relate have not been approved, licensed by or registered with the UAE Central Bank, the Dubai Financial Services Authority, the UAE Securities and Commodities Authority, the Financial Services Regulatory Authority or any other relevant licensing authority or governmental agency in the UAE. The content of this report has not been approved by or filed with the UAE Central Bank, the Dubai Financial Services Authority, the UAE Securities and Commodities Authority or the Financial Services Regulatory Authority.

United Kingdom Investors: In the United Kingdom, this communication is directed only at persons who fall within the definition of: (i) "investment professionals" as defined in COBS 4.12 and Article 14 of the Financial Services and Markets Act 2000 (Promotion of Collective Investment Schemes) (Exemptions) Order 2001 (the "PCISE Order"); or (ii) "high net worth companies, unincorporated associations etc" as defined in COBS 4.12 and Article 22(2)(a) to (d) of the PCISE Order (all such persons together being referred to as "Relevant Persons"). This communication must not be acted on or relied on by persons who are not Relevant Persons. Any investment or investment activity to which this communication relates is available only to Relevant Persons and will be engaged in only with Relevant Persons.

Brunei Investors: These materials are intended for distribution only to specific classes of investors as specified under the Securities Markets Order, 2013 and the regulations thereunder ("Order") and must not, therefore, be delivered to, or relied on by, a retail client. The Autoriti Monetari Brunei Darussalam ("Authority") is not responsible for reviewing or verifying any presentation materials, or prospectus or other documents in connection with this investment strategy. The Authority has not approved these materials or any other associated documents nor taken any steps to verify the information set out in these materials and has no responsibility for it. Prospective investors in any investment strategy discussed should conduct their own due diligence.

Taiwan Investors: This information is being provided strictly on a cross-border basis only. No materials will be provided or distributed for any purposes within Taiwan. The contents of this document have not been reviewed by any regulatory authority in Taiwan. You are advised to exercise caution in relation to the information contained herein and you should obtain independent professional advice. This presentation is intended for educational purposes only regarding the capabilities of Mesirow Currency Management. It is not intended to solicit investments in any strategy.

Thailand Investors: This document and the information contained herein have not been approved by the Securities and Exchange Commission which takes no responsibility for its contents. No offer to the public or any institution to invest in any strategy or investment will be made in Thailand and this document is intended to be read by the addressee only and must NOT be passed to, issued to, or shown to the public generally or to any institution. This investment has substantial risk including the potential risk of loss of the entire investment. Any offer can only be made through an Investment Management Agreement.

Malaysia Investors - NO ACTION HAS BEEN, OR WILL BE, TAKEN TO COMPLY WITH MALAYSIAN LAWS FOR MAKING AVAILABLE, OFFERING FOR SUBSCRIPTION OR PURCHASE, OR ISSUING ANY INVITATION TO SUBSCRIBE FOR OR PURCHASE OR SALE OF THE STRATEGY IN MALAYSIA OR TO PERSONS IN MALAYSIA AS THE STRATEGY IS NOT INTENDED BY THE ISSUER TO BE MADE AVAILABLE, OR MADE THE SUBJECT OF ANY OFFER OR INVITATION TO SUBSCRIBE OR PURCHASE, IN MALAYSIA. NEITHER THIS DOCUMENT NOR ANY DOCUMENT OR OTHER MATERIAL IN CONNECTION WITH THE STRATEGY SHOULD BE DISTRIBUTED, CAUSED TO BE DISTRIBUTED OR CIRCULATED IN MALAYSIA. NO PERSON SHOULD MAKE AVAILABLE OR MAKE ANY INVITATION OR OFFER OR INVITATION TO SELL OR PURCHASE THE STRATEGY IN MALAYSIA UNLESS SUCH PERSON TAKES THE NECESSARY ACTION TO COMPLY WITH MALAYSIAN LAWS.

